# Baker McKenzie. CHINESE FDI IN EUROPE & NORTH AMERICA | Bird's Eye View 2017

\$46bn

**EUROPE** 

90% YoY

increase

### Chinese investors poured a record **\$94.2bn** into Europe and North America in 2016 in **330 deals**.

US acquisitions see North America overtake Europe as a target for Chinese investment for the first time since 2013

\$48bn

NORTH

AMFRICA

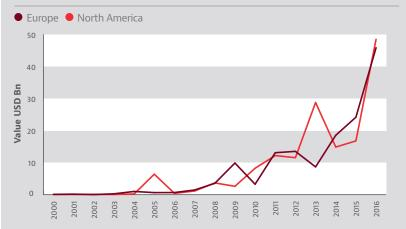
189% YoY

increase

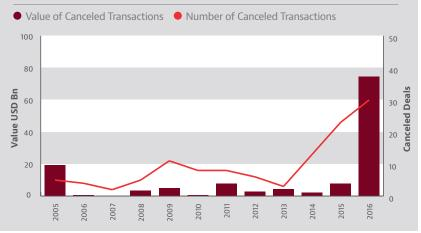
### **MOST ACTIVE SECTORS**



#### VALUE OF CHINESE FDI TRANSACTIONS IN EUROPE V N.AMERICA 2000-2016

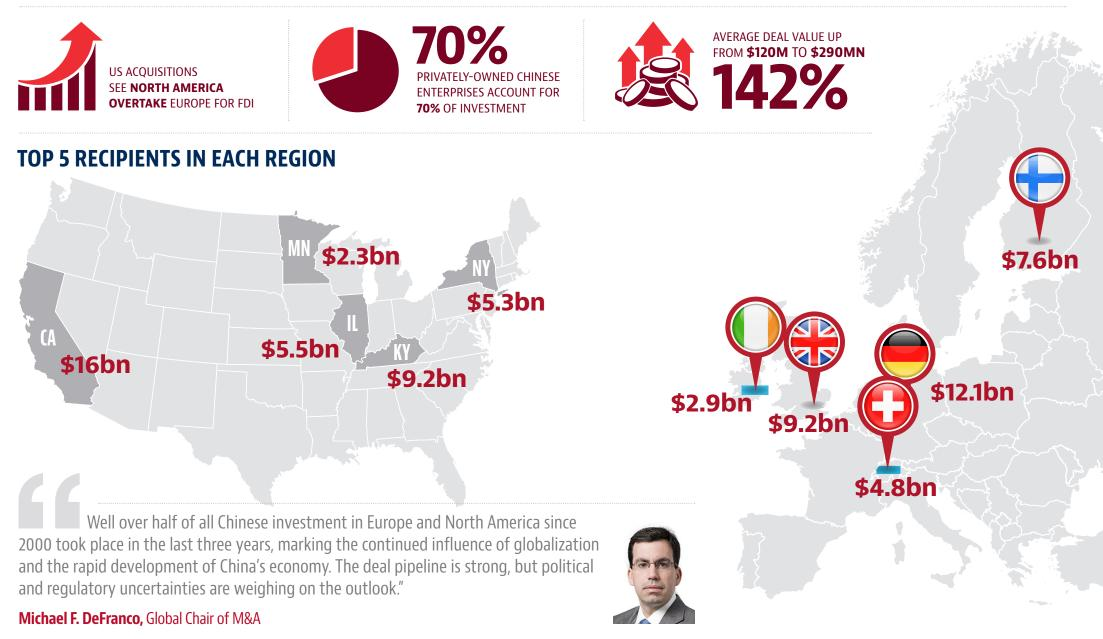


#### **CANCELED CHINESE FDI TRANSACTIONS IN EUROPE & N.AMERICA** 2005-2016



Source: Rhodium Group. Data represents the combined value of direct investment transactions by Mainland Chinese companies, including greenfield projects and acquisitions that result in significant ownership control (>10% of equity). Europe refers to the EU-28 and Iceland, Liechtenstein, Norway, and Switzerland; North America refers to the US and Canada. Figures refer to deals closed 1 Jan – 31 Dec 201

# Baker McKenzie. CHINESE FDI IN EUROPE & NORTH AMERICA | Bird's Eye View 2017



Source: Rhodium Group. Data represents the combined value of direct investment transactions by Mainland Chinese companies, including greenfield projects and acquisitions that result in significant ownership control (>10% of equity). Europe refers to the EU-28 and Iceland, Liechtenstein, Norway, and Switzerland; North America refers to the US and Canada. Figures refer to deals closed 1 Jan – 31 Dec 2016.